

Sensor Activated

Electronic Gooseneck Hand Washing Faucet

ETF-770

Description

Sensor Activated Electronic Gooseneck Hand Washing Faucet for tempered or hot/cold water operation.

Flow Rate

☐ 2.2 gpm/8.3 Lpm Vandal Resistant Laminar Flow Spray Head (See **Accessories** for other Spray Head options)

Specifications

ADA Compliant, Sensor Activated, 24 VAC, Chrome Plated Brass, Gooseneck Hand Washing Faucet with the following features:

- On-Q® Deck Mounted Infrared Sensor
- Splash-proof Circuit Control Module
- Sensor Range Adjustment Screw
- Troubleshooting LED Indicator Lights
- User friendly Variable Time Out Settings
- · Filtered Solenoid Valve with serviceable "Y" Strainer Filter
- Bak-Chek® Tee for Hot/Cold Supply
- 120 VAC/24 VAC Transformer (specify Plug-in or Box Mount)
- Vandal Resistant Spray Head with Pressure Compensating Flow Control
- Metal Jacketed Wire Protection for Sensor and Solenoid Leads

Trim Plate for 4" Centerset Sink

• Modular Quick-Release Sensor and Solenoid Connections

Variations

□ -4

(Add suffix to Model Number for inclusion with Faucet)

• Trim Plate (must be specified)

	□ -8	Trim Plate for 8" Centerset Sink			
Transformer Type (must be specified)					
	□ P	Plug-in Transformer (furnished with ETF-233)			
	□В	Box Mount (furnished with EL-248-40)			
		Less Transformer			
		(specify Transformer separately - See Accessories)			

• Temperature Mixing Valves (optional)

	Above Deck Mechanical Mixing Valve
□ BDM	Below Deck Mechanical Mixing Valve
□ BDT	Below Deck Thermostatic Mixing Valve
Bak-Chek® Tee	not required or provided when a Temperature Mixing Valve is

Consult Factory for Finish Variations

Accessories (Specify separately)

included with the faucet.

Transformers

□ ETF-233	120 VAC/24 VAC, 50/60 Hz (35 VA) - Plug-in (will operate up to 2 faucets)
☐ EL-248-40	120 VAC/24 VAC, 50/60 HZ (40 VA) - Box Mount (will operate up to 2 faucets)
☐ EL-154	120 VAC/24 VAC, 50/60 Hz (50 VA) - Box Mount (will operate up to 3 faucets)
☐ EL-208	120 VAC/24 VAC, 50/60 HZ (100 VA) - Foot Mount (will operate up to 6 faucets)
☐ EL-342	240 VAC/24 VAC, 50/60 Hz (50 VA) - Box Mount (will operate up to 3 faucets) (Asian Markets Only)
□ EL-398	240 VAC/24 VAC, 50/60 Hz (100 VA) - Box Mount (will operate up to 6 faucets) (Asian Markets Only)

Vandal Resistant Spray Head

☐ ETF-1022-A2.2 gpm/8.3 Lpm Aerated Spray Head

Grid Strainer

☐ ETF-460-A Chrome Plated Brass Grid Strainer w/11/4" Outlet Tube

See OPTIMA Accessories Section of the Sloan Catalog for a complete listing of OPTIMA Faucet Accessories and Variations.

The ETF-770 Faucet replaces the previous Model ETF-77 Faucet.



ADA Compliant

Automatic

The Sloan OPTIMA® ETF-770 Electronic Gooseneck Hand Washing Faucet operates by means of an infrared sensor. Once the user's hands enter the sensor's effective range, the Solenoid activates the water flow. Tempered water flows from the Faucet until hands are moved away. The Faucet then automatically shuts off.

Hygienic

The ultimate in sanitary protection — there are no handles to turn or buttons to push. Helps to control the spread of infectious diseases.

Economical

Automatic operation provides water usage savings over other faucet devices. Reduces maintenance and operation costs.

Warranty

3 year (limited)

Compliant to:

ASME A112.18.1 and CSA B125.1







This space for Architect/Engineer approval				
Job Name	Date			
Model Specified	Quantity			
Variations Specified				
Customer/Wholesaler				
Contractor				
Architect				



Description

Sensor Activated Electronic Gooseneck Hand Washing Faucet for tempered or hot/cold water operation.

Flow Rate

□ 2.2 gpm/8.3 Lpm Vandal Resistant Laminar Flow Spray Head (See Accessories for other Spray Head options)

ELECTRICAL SPECIFICATIONS

Control Circuit

24 VAC Input/Output, 50/60 Hz, Adjustable Range & Time Out Settings, Modular Plugs & Troubleshooting LED Indicators.

▶ OPTIMA® Sensor Range

Factory Set: 8" - 10" (203 mm - 254 mm)

Adjustable: 1" - 14" (25 mm - 356 mm)

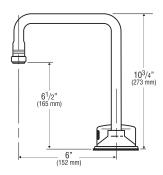
Solenoid Valve

24 VAC, 50/60 Hz with integral "Y" strainer filter, 3/8" NPT Inlet/Outlet.

► Time Out Adjustment Settings

3, 6, 12, 30 & 45 seconds; 1, 3 & 20 minutes. The Faucet Time Out Setting determines the maximum time the faucet will run upon continuous activation. This timing can be changed to meet individual application requirements. Unless otherwise specified the ETF-770 is factory set at the 30 second time out.

FAUCET DIMENSIONS



Transformer

All Sloan Transformers are 50/60 Hz.

Multiple faucets can be powered by a single transformer, provided that the transformer has been properly sized. Allow a minimum of 15 VA of current rating for each faucet being used.

 Plug-in
 ETF-233
 120 VAC/24 VAC - 35 VA (supplied with "P" variation)

 Box Mount
 EL-248-40
 120 VAC/24 VAC - 40 VA (supplied with "B" variation)

 Box Mount
 EL-154
 120 VAC/24 VAC - 50 VA

 Foot Mount
 EL-208
 120 VAC/24 VAC - 100 VA

 Box Mount
 EL-342
 240 VAC/24 VAC - 50 VA

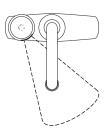
Max. Distance Control Module may be Installed from Spout With Standard Cable: 12" (305 mm)

Extension Cables (Optional)

From Sensor to	Control Module:	From Solenoid V	alve to Cor	trol Module:
ETF-1005-36	36" (914 mm)	ETF-1003-36	36"	(914 mm)
ETF-1005-72	72" (1829 mm)	ETF-1003-48	48"	(1219 mm)
ETF-1005-108	108" (2743 mm)	ETF-1003-72	72"	(1829 mm)
	,	FTF-1003-108	108"	(2743 mm)

OPERATION

 A continuous invisible light beam is emitted from the "ON-Q" OPTIMA® Sensor.

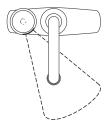


2. As the user's hands enter the beam's effective range, the beam is reflected back into the OPTIMA® Scanner Window and activates the solenoid valve allowing tempered water to flow from the faucet. Water will flow until the hands are removed or until the faucet reaches its automatic time out limit setting.

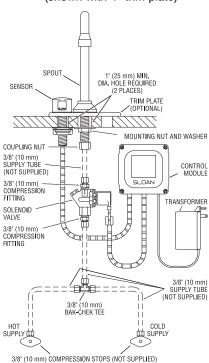


from the "ON-Q" OPTIMA® Sensor, the loss of reflected light initiates an electrical signal that deactivates the Solenoid Valve, shutting off the water flow. The Circuit then automatically resets and is ready for the next user.

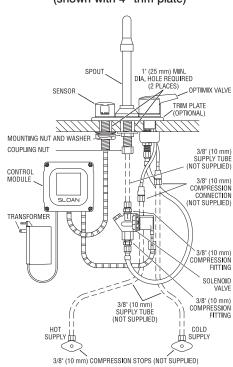
3. When hands are moved away



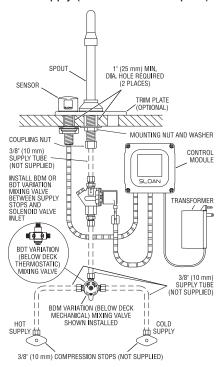
ETF-770 Faucet with Bak-Chek® Tee for Hot and Cold Water Supply (shown with 4" trim plate)



ETF-770 Faucet with ADM Variation Mixing Valve for Hot and Cold Water Supply (shown with 4" trim plate)



ETF-770 Faucet with BDM and BDT Variation Mixing Valves for Hot and Cold Water Supply (shown with 4" trim plate)



SLOAN VALVE COMPANY • 10500 SEYMOUR AVENUE • FRANKLIN PARK, IL 60131