

S19-310PVC Combination Drench Shower and Eye/Face Wash Unit

- Complies with American National Standard Z358.1-2004
- Corosion-Resistant PVC Construction with All-Stainless Steel Valve Fittings
- · Universal Identification Sign and Inspection Tag Included
- Full, One-Year Warranty
- · Patent Pending



Combination Drench Shower and Eye/Face Wash Unit saves space and is durable for highly corrosive work environments. Shower valve operates quickly by a pull rod with a triangular handle. Shower provides a superior washdown with a more even spray pattern. Eye/face wash is operated by a highly visible push handle Safe, steady water flow under varying water supply conditions from 30–90 PSI is assured by integral flow control in the sprayhead assembly. NOTE: The ANSI Z358.1 standard requires an uninterruptable supply of flushing fluid at a minimum 30 PSI flowing pressure.

cUPC Approved:

S19-310PVC is certified to comply with the requirements of the Uniform Plumbing Code and the National Plumbing Code of Canada by the International Association of Plumbing and Mechanical Officials (IAPMO).

Standard Equipment

SpinTec™ Showerhead

3.1" (78.7mm) diameter highly visible yellow impact-resistant plastic. SpinTec drench showerhead features integral 23 GPM flow control, conserving water and helping to accurately size your tepid water system.

Shower Valve

Stainless Steel 1" NPT stay-open ball valve. Operated by a stainless steel pull rod with triangular handle.

Eyewash Bowl

10" (254mm) diameter yellow impact-resistant plastic.

Eyewash Sprayhead Assembly

Twin perforated-disc eye/face wash heads with protective pop-off sprayhead covers. Safe, steady water flow under varying water supply conditions from 30–90 PSI is assured by integral flow control in the sprayhead assembly. NOTE: The ANSI Z358.1 standard requires an uninterruptable supply of flushing fluid at a minimum 30 PSI flowing pressure.

Eyewash Valve

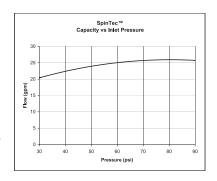
Stainless Steel 1/2" NPT stay-open valve. Hand operated by a large, highly visible safety yellow PVC push handle.

Pipe and Fittings

Heavy wall 2" schedule 80, corrosion-resistant PVC piping with 2" socket-welded supply joint The base is a 6" diameter floor flange.

Water Supply

1-1/4" NPT.

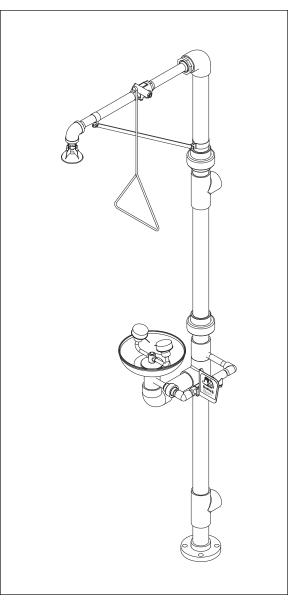


Recommended Option: Navigator \$19-2100 EFX25 Emergency Thermostatic Mixing Valve NAVIGATOR

Satisfies ANSI Z358.1-2004 tepid water requirements.







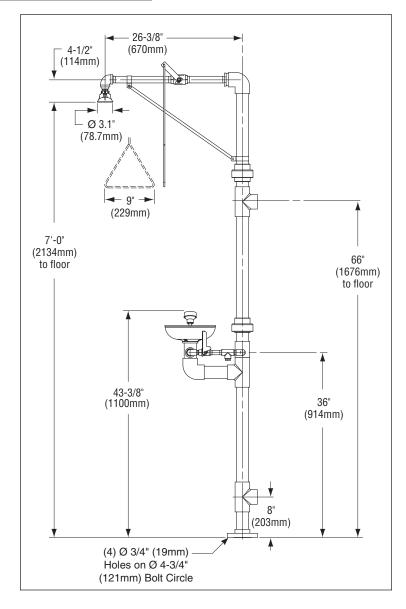


S19-310PVC Combination Drench Shower and Eye/Face Wash Unit

Model	Description
□ \$19-310TW	Combination Drench Shower and Eye/Face Wash Unit
□ \$45-620	Optional Foot Treadle Kit for Hand or Foot Operation (sold separately)
□ S19-2100	Navigator EFX25 - Emergency Thermostatic Mixing Valve



Local codes may require the installation of a backflow prevention valve to complete proper installation. Compliance with local codes is the responsibility of the installer. Valve must be tested annually to verify that it is functioning properly. Backflow prevention valves are not included with the fixture and may be supplied by the contractor or purchased from Bradley Corporation.





All dimensions assume standard thread engagement. Variations in manufacturing allow for +/- 1/8" (3mm) per threaded joint. To find the tolerance of a dimension, add the number of thread joints in between a dimension and multiply it by 1/8" (3mm).