

GENERAL

Wall mounted drinking fountain constructed of #14 gauge, type 304, stainless steel polished to a satin finish.

Contoured basin minimizes splashing and has vandalresistant bubbler. Keyed in location to prevent rotation. Easy to operate, fully functional push button is vandal-resistant. Bottom cover plate included. Flow regulator provides constant stream from 20 to 105 psi water pressure.

THIS DRINKING FOUNTAIN COMPLIES WITH THE REQUIREMENTS OF A.D.A. (AMERICANS WITH DIS-ABILITIES ACT) WHEN PROPERLY INSTALLED.

NO LEAD DESIGN

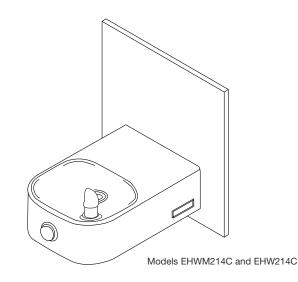
THIS DRINKING FOUNTAIN COMPLIES WITH THE LEAD-FREE DEFINITION IN THE SAFE DRINKING WATER ACT OF 1986 AND LEAD CONTAMINATION CONTROL ACT OF 1988.

Elkay Drinking Fountains are manufactured with a waterway system utilizing copper components and completely lead-free material. These waterways have no lead because all leaded materials, such as leaded brass, have been removed.

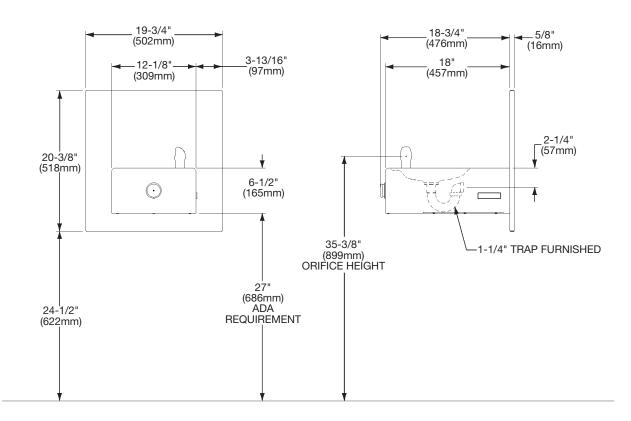
This fountain is certified by WQA to lead-free compliance including NSF/ANSI 61-ANNEX G, AB 1953.

CONSTRUCTION

EHWM214C furnished complete with vandal-resistant bubbler and easy to operate, vandal-resistant front push button. Flow regulator provides constant stream from 20 to 105 psi water pressure. Stainless steel wall plate with surface mounting plate and vandal-resistant 14 gauge bottom cover plate included. Trap included.



EHW214C does not include the surface mounting plate. To be mounted with **MPW101** in-wall mounting plate. **ML100** in-wall support legs are optional.



In keeping with our policy of continuing product improvement, Elkay reserves the right to change product specifications without notice. Please visit elkayusa.com for most current version of Elkay product specification sheets. This specification describes an Elkay product with design, quality and functional benefits to the user. When making a comparison of other producers' offerings, be certain these features are not overlooked.



ICE STOP

(NOT FURNISHED)

NOTE: WATERFLOW

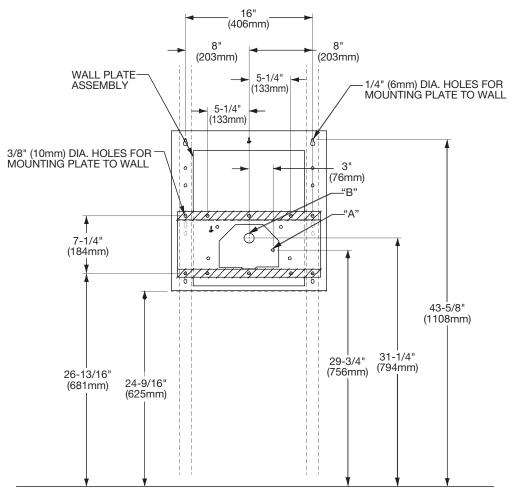
DIRECTION

OPERATION OF QUICK CONNECT FITTINGS INSTALLER NOTE 1/4" O.D. TUBE WATER INLET 3/8" O.D. TUBE CONNECT COLD WATER SUPPLY THIS DRINKING FOUNTAIN IS FURNISHED SIMPLY PUSH IN TUBE IS SECURED PUSH IN COLLET BUILDING WATER WITH A BUBBLER AND WATERWAY WITH ALL CONNECTING FITTINGS WHICH ARE TUBE TO ATTACH IN POSITION TO RELEASE TUBE TO COOLER INLET and the + 0+07 MANUFACTURED OF COMPLETELY LEAD FREE MATERIAL. SHUT OFF VALVE (NOT FURNISHED) TO ACCEPT 3/8" O.D. UNPLATED COPPER TUBE. . þ PUSHING TUBE IN BEFORE

PULLING IT OUT HELPS TO RELEASE TUBE

When installing EHWM214C which includes a surface mounting plate, refer to the diagrams shown below.

For electrical, waste, and water supply locations refer to the Installation/Owners manual.



LEGEND

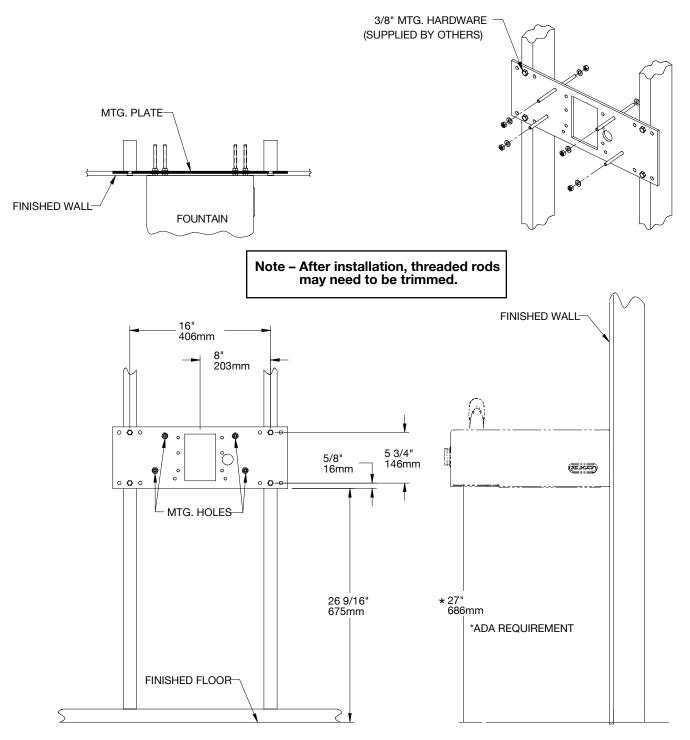
A = Recommended water supply location 3/8" O.D. unplated copper tube connect, stubbed 1-1/2" (38mm) from the wall. Shut off by others.

B = Recommended location for waste outlet 1-1/4" O.D. drain, stubbed 6-5/8" (168mm) from the wall.



When installing EHWM214C with MPW101 in-wall plate mounted directly to wall studs, refer to the diagrams shown below.

For electrical, waste, and water supply locations refer to the Installation/Owners manual.



In keeping with our policy of continuing product improvement, Elkay reserves the right to change product specifications without notice. Please visit elkayusa.com for most current version of Elkay product specification sheets. This specification describes an Elkay product with design, quality and functional benefits to the user. When making a comparison of other producers' offerings, be certain these features are not overlooked.



When installing EHWM214C with MPW101 in-wall plate and ML100 support legs, refer to the diagrams shown below.

For electrical, waste, and water supply locations refer to the Installation/Owners manual.

