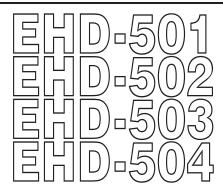


Sensor Activated

Surface Mounted Electronic Hand Dryer



Description

XLerator® Model Ultra-fast, Sensor Activated Hand Dryer for surface mounting.

Specifications

- Series commutated, through-flow discharge, vacuum type motor/blower combination
- Infrared Optical Sensor with thirty-five (35) second lockout feature
- Air velocity of 16,000 LFM (linear feet per minute) at an outlet temperature of 135°F/57°C at a 72°F/22°C ambient room temperature
- Decibel Rating of 78-80 dB
- Heating element constructed of Nichrome wire and protected by an automatic resetting thermostat
- One piece heavy-duty rib reinforced die cast zinc alloy housing
- Bright chrome plate or chip-proof electrostatically-applied epoxy finish
- Tamper-proof cover fasteners are included

Electrical Specifications

□ Model EHD-501: 110/120 VAC, 12.5 Amp, 60 Hz, 1500 watts
□ Model EHD-502: 220/240 VAC, 6.5 Amp, 50/60 Hz, 1560 watts
□ Model EHD-503: 208 VAC, 7 Amp, 60 Hz, 1456 watts
□ Model EHD-504: 277 VAC, 5.5 Amp, 60 Hz, 1524 watts

Colors

□-W White

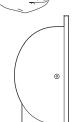
☐-CP Chrome Plate

Operation

 When the Infrared Sensor detects hands beneath the exhaust port, it activates the XLerator® Hand Dryer.
 Water droplets are first blown from hands with a strong controlled air blast. Residual moisture is then evaporated with a warm stream of air up to 135° F/57° C.



 After hands are withdrawn from the Sensor's detection zone, or after a maximum of thirty-five (35) seconds of continuous operation, the Hand Dryer automatically stops. It is then ready for the next user.



SLOAN

Made in the U.S.A.

SLOAN VALVE COMPANY • 10500 SEYMOUR AVE. • FRANKLIN PARK, IL. 60131 Phone: 1-800-982-5839 or 1-847-671-4300 • Fax: 1-800-447-8329 or 1-847-671-4380 www.sloanvalve.com

Optima EHD-501 thru EHD-504 S.S. — Rev. 0c (04/09) Copyright © 2009 SLOAN VALVE COMPANY



ADA Compliant

Ultra-fast Drying

XLerator® Hand Dryers completely dry hands in 10-15 seconds. Water droplets are first blown from hands with a strong controlled air blast. Residual moisture is then evaporated with a warm stream of air up to 135° F/57° C.

Sensor Activated

XLerator* Hand Dryers operate by means of an Infrared Optical Sensor. Once the user enters the sensor's effective range, the Hand Dryer will activate until the hands are withdrawn from the Sensor's detection zone or after thirty-five (35) seconds of continuous operation.

Hygienic

Offers the ultimate in sanitary protection — there are no handles to turn or buttons to push. Helps control the spread of infectious diseases.

Economical

XLerator® Hand Dryers dry hands in one-third the time required by conventional hand dryers and operate on 15 amp service, providing an 80% savings in energy costs.

Warranty

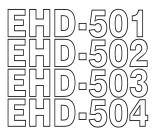
5 year (limited)

Made in the U.S.A.





This space for Architect/Engineer approval			
ob Name	Date		
Model Specified	Quantity		
ariations Specified			
Customer/Wholesaler			
Contractor			
architect			



Electrical Requirements

Madal	Voltogo	A	U-	\\/otto	
Model	Voltage	Amps	Hz	Watts	
EHD-501	110/120 VAC	12.5	60	1500	
EHD-502	220/240 VAC	6.5	50/60	1560	
EHD-503	208 VAC	7.0	60	1456	
EHD-504	277 VAC	5.5	60	1524	

Install electrical line in the location shown in the Wiring Diagram below.

Electrical Connection Specifications

Connect 110/120 VAC dryer to not more than a 20 Amp branch circuit using #12 gauge or larger wire, and a 208/230/277 VAC dryer to not more than a 15 Amp branch circuit using #14 gauge or larger wire. DO NOT attach any other electrical devices to this branch circuit.

Important:

ALL ELECTRICAL WIRING SHOULD BE INSTALLED IN ACCORDANCE WITH NATIONAL/LOCAL CODES AND REGULATIONS.

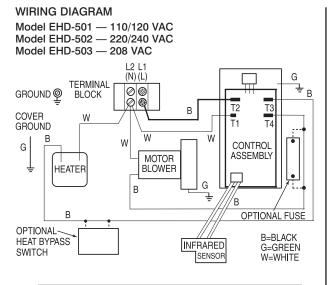
Recommended Mounting Heights (from floor to bottom of dryer)

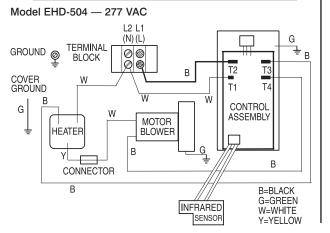
User	Height	
Men	45 Inches (1143 mm)	
Women	43 Inches (1092 mm)	
Teenagers	41 Inches (1041 mm)	
Children	35 Inches (889 mm)	
Handicapped	37 Inches (940 mm)	

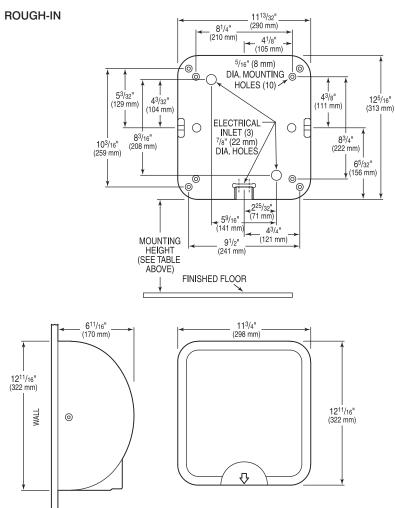
Prepare wall to receive mounting fasteners as shown in the rough-in diagram. Refer to Installation Instructions for recommended fasteners.

Installation Precautions

- · Mounting surface should be smooth and flat.
- Mount dryer at least 24 inches (610 mm) away from basins and at least 20 inches (508 mm) away from corners.
- Mount multiple hand dryers a minimum separation distance of 20 inches (508 mm) (measured center to center).
- · Avoid installing hand dryers in narrow hallways and behind swinging doors.







SLOAN VALVE COMPANY • 10500 SEYMOUR AVENUE • FRANKLIN PARK, IL 60131

Phone: 1-800-982-5839 or 1-847-671-4300 • Fax: 1-800-447-8329 or 1-847-671-4380 • www.sloanvalve.com