

Lavatory Faucet SLS-3512, SLS-3510 Series

Installation Brief



Model Numbers

SLS-3512 Lavatory faucet with lift

rod and pop-up drain, p/n LN-01295

SLS-3510 Lavatory faucet only,

p/n LN-01296

Decorative Finishes

Append finish suffix code to replacement part numbers when applicable

- Polished chrome (standard)

Tools & Materials



Meed Help?

Contact Symmons customer service at P: (800) 796-6667, F: (800) 961-9621 Email: customerservice@symmons.com Monday - Friday 7:30 am - 7:00 pm EST

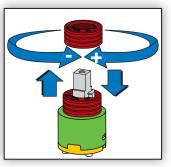
Please check Symmons website for technical help, the latest product information and warranty policy. www.symmons.com/service

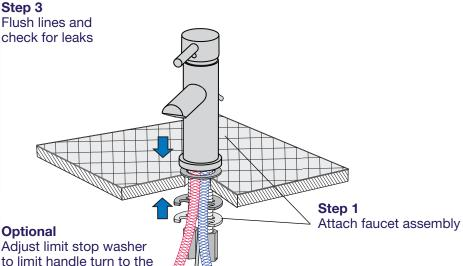
For California Residents

WARNING: This product contains chemicals known to the State of California to cause cancer, birth defects, or other reproductive harm.

Quick Install Guide Dia Lavatory Faucet, SLS-3512, SLS-3510 Series







to limit handle turn to the hot position if desirable

COLD

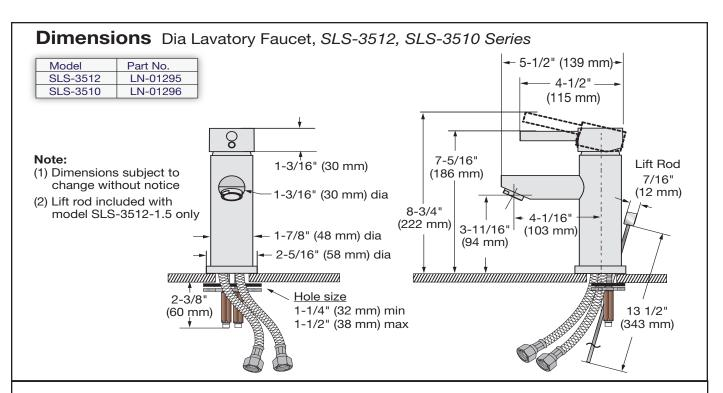
Pop-up Drain

Step 2
Connect supply hoses

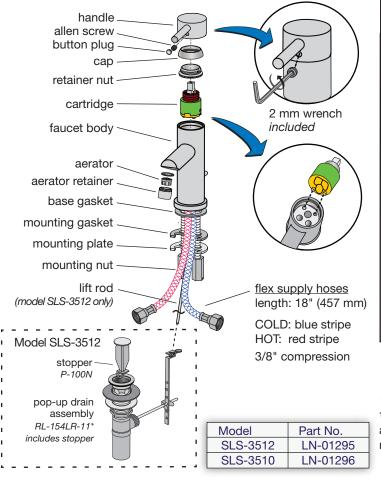
 Model
 Part No.

 SLS-3512
 LN-01295

 SLS-3510
 LN-01296



Parts Assembly Dia Lavatory Faucet, SLS-3512, SLS-3510 Series



Replacement Parts	
Part Number	Item
RL-279	Cartridge with limit stop
LN-15* FLR-110-1.5* FLR-110-1.0* RL-071*	Aerator kits 2.2 gpm (8.3 L/min) 1.5 gpm (5.7 L/min) 1.0 gpm (3.8 L/min) 0.5 gpm (1.9 L/min) includes aerator, retainer & washer
LN-01386*	Handle kit includes handle, allen screw & RB button plug requires 2 mm Allen wrench
RL-238	Mounting hardware kit threaded studs (2) hex nut (2) rubber washer (1) metal washer (1)
LN-341*	Lift Rod

Ordering replacement parts:

Call Symmons customer service at (800) 796-6667, M-F 7:30 am - 7:00 pm EST or check our website at ww.symmons.com for a list of Symmons distributors.

* Note: For decorative finish faucets append the appropriate suffix code letters to part numbers marked with an asterisk (*)