

Model 720A Pressure Vacuum Breaker Assembly

SPECIFICATION SUBMITTAL SHEET



FEATURES

Sizes: D 1/2" D 3/4" D 1" D 1 1/4" D 1 1/2" D 2"

Maximum working water pressure	150 PSI
Maximum working water temperature	110°F
Hydrostatic test pressure	300 PSI
End connections threaded	ANSI B1.20.1
Hydrostatic test pressure	300 PSI

APPLICATION

Designed for installation on potable water lines to protect against backsiphonage of contaminated water into the potable water supply. Assembly shall provide protection where a potential health hazard exists.

STANDARDS COMPLIANCE

- ASSE ® Listed 1020
- IAPMO® Listed
- CSA ® Certified
- Approved by the Foundation for Cross-Connection Control and Hydraulic Research at the University of Southern California

MATERIALS

Main valve body	Cast Bronze ASTM B584
Fasteners	Stainless Steel, 300 Series
Elastomers	Silicone (FDA approved)
	Buna Nitrile (FDA approved)
Polymers	Polypropylene (FDA approved)
	Delrin® (FDA approved)
Springs	Stainless Steel, 300 series

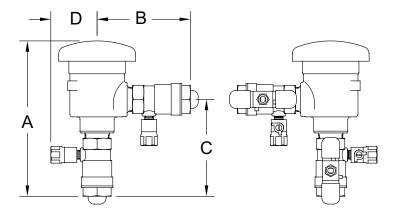
OPTIONS

(Suffixes can be combined)

-with full port QT ball valves (standard)

ACCESSORIES

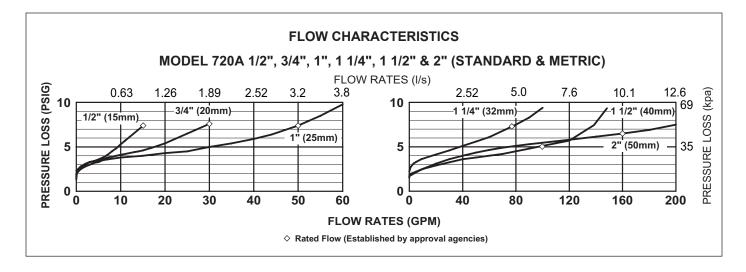
- Repair kit (complete)
- □ Water Hammer Arrester (Model 1250)
- QT-SET Quick Test Fitting Set



DIMENSIONS & WEIGHTS (do not include pkg.)

DIMENSIONS (approximate)							WEIGHT						
		A		В		С		D		LESS BV		WITH BV	
in.	mm	in.	mm	in.	mm	in.	mm	in.	mm	lbs.	kg	lbs.	kg
1/2	15	7 1/8	181	4 1/16	103	4 1/4	108	2 1/4	57	4	1.8	6	2.7
3/4	20	7 3/16	183	4 5/16	110	4 5/16	110	2 3/8	60	4	1.8	6	2.7
1	25	7 3/4	197	4 5/8	117	4 3/4	121	2 5/8	67	4	1.8	8	3.6
1 1/4	32	11	279	7 7/16	189	7 7/16	189	3 1/8	79	14	6.4	20	9
1 1/2	40	10 1/2	267	7	178	7	178	3 1/8	79	14	6.4	20	9
2	50	11 1/16	281	7 9/16	192	7 11/16	195	3 1/8	79	14	6.4	26	10.4

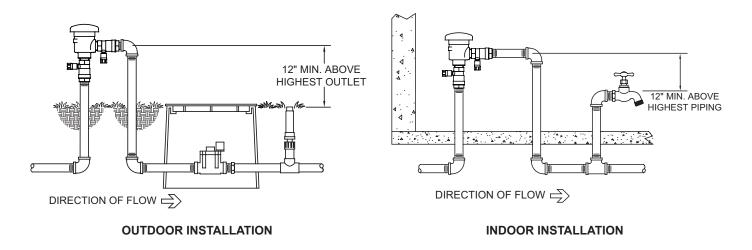
WILKINS a Zurn company, 1747 Commerce Way, Paso Robles, CA 93446 Phone:805-238-7100 Fax:805-238-5766 In Canada: ZURN INDUSTRIES LIMITED, 3544 Nashua Dr., Mississauga, Ontario L4V 1L2 Phone:905-405-8272 Fax:905-405-1292 Product Support Help Line: 877-BACKFLOW (877-222-5356) • Website: http://www.zurn.com



TYPICAL INSTALLATION

Local codes shall govern installation requirements. Unless otherwise specified, the assembly shall be mounted at a minimum of 12" (305mm) above the highest piping or outlet downstream of the device. Install with adequate drain and sufficient side clearance for testing and maintenance. The installation shall be made so that no part of the unit can be submerged. A pressure vacuum breaker cannot be installed where back-pressure could occur or where spillage of water from vent could cause damage.

Capacity thru Schedule 40 Pipe							
Pipe size	5 ft/sec	7.5 ft/sec	10 ft/sec	15 ft/sec			
1/8"	1	1	2	3			
1/4"	2	2	3	5			
3/8"	3	4	6	9			
1/2	5	7	9	14			
3/4"	8	12	17	25			
1"	13	20	27	40			
1 1/4"	23	35	47	70			
1 1/2"	32	48	63	95			
2"	52	78	105	167			



SPECIFICATIONS

The Pressure Vacuum Breaker shall be ASSE 1020 approved, and supplied with full port ball valves. The main body and bonnet shall be bronze (ASTM B584), the loaded-air inlet shall use an silicone elastomer spring and seat disc. The entire assembly shall be accessible for maintenance and testing without removing the device from the line. The Pressure Vacuum Breaker shall be a WILKINS Model 720A.