

## **MODEL HRFE**



This fountain is certified to **NSF/ANSI 61.** 

### **GENERAL**

Face-mounted fountain, one-piece, non-corrosive stainless steel number 300 series with brushed satin finish. Contourformed basin with softly rounded corners and edges reduces splatter, insures proper drainage and prevents standing waste water. Designed to be easily accessible to both physically challenged and able-bodied individuals. Ideally suited for installation in public areas. Model meets state and federal requirements as defined by the Americans with Disabilities Act.

### **BUBBLER**

Exclusive one-piece, chrome-plated two-stream mound-building bubbler with non-removable anti-squirt feature and integral hood insures a satisfying drink of water.

**PUSHBUTTON ACTUATION MECHANISM**Self-closing, vandal-resistant pushbutton does

not require grasping or twisting.

AUTOMATIC STREAM HEIGHT REGULATOR Self-closing assembly is located inside unit to prevent tampering. Unit resists corrosion and liming. A constant stream height is automatically maintained under line pressures that vary from 20 to 105 psi.

### **INLET STRAINER**

Easily cleaned in-line strainer screen traps particles of 140 microns or larger before they enter the waterway.

# WATER INLET 3/8" O.D. Tubing

# DRAIN OUTLET

1-1/4" tube outlet for 1-1/4" slip joint connection.

# SUGGESTED SPECIFICATIONS

Fountain shall include pushbutton on the front, contour-formed basin to eliminate splashing and standing water, and shall have rounded corners and edges. Projector shall be two-stream, mound-building type with integral hood guard and anti-squirt feature. Fountain shall comply with ANSI 117:1 and ADA for visual and motion disabilities. The manufacturer shall certify the unit to meet the requirements of NSF/ANSI 61, and the Safe Drinking Water Act.

Note: Continued product improvement makes specifications subject to change without notice. See Halsey Taylor website for most current spec sheet.

# Contour™ Series

# Barrier-Free Fountain

Standard Finish is Stainless Steel
Optional Finishes (extra cost)
Galaxy Gray Marblyte <sup>™</sup> Black Onyx Marblyte <sup>™</sup>
Optional Accessories (extra cost)
☐ Vandal-Resistant Kit
☐ Easy-Flex <sup>™</sup> Bubbler
☐ Water Filter
Each HRFE consists of 1 carton
of the following:
Fountain and Misc. Parts
Service stop not included.
Shipping weight: 15 lbs.

JOB NAME:
ENGINEER/CONTRACTOR NAME:
APPROVAL:
DATE:







### **HRFE**

# Contour<sup>™</sup> Barrier-Free Fountain

(CONTINUED)

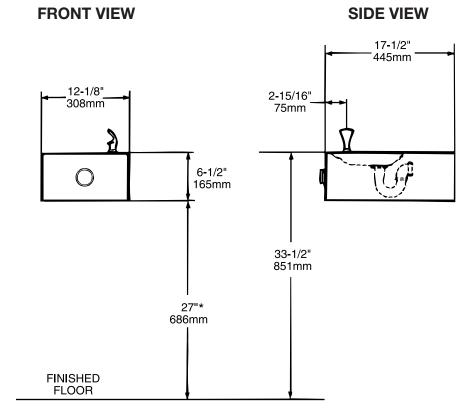
### MOUNTING INSTRUCTIONS

Refer to diagrams for rough-in of plumbing. For wall support required locations see installation instructions provided with fountain. Water service line and waste line are to be assembled as required. Final check for leaks and correct functions of fountain should be made. (For details see the installation instructions.)

CAUTION — Fountain must be securely bolted to wall.

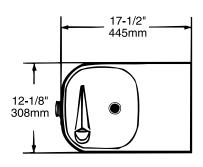
### **OPERATING PRESSURES:**

Supply water - 105 psi maximum

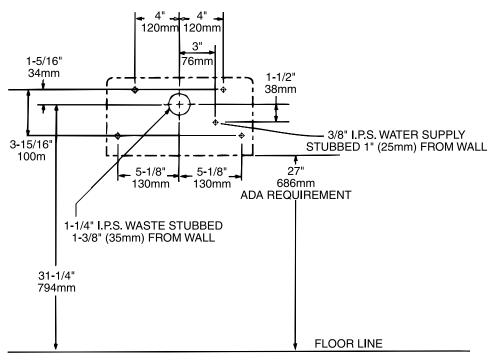


\*ADA Requirement

# **TOP VIEW**



# **WALL LAYOUT**



Note: A service supply stop (not included) must be installed at the fountain inlet line. 1-1/4" Trap provided.

Halsey Taylor。